

Changes / Extensions done in this Version



#### Overview

#### 1. Product information (Use cases, Sample applications, Customer value)

- Functionality
- Standards
- Usability
- HW support
- Add-ons
- 2. INCA Product Family
- 3. Phase out information
- 4. General Notes



# Functionality INCA V7.5-SP3 – What's New

Functionality

## J1939 Support CAN-FD as Transport Layer

– Monitoring of CAN signals based on J1939-22



- DBC file as description format similar as for J1939-21, only the Bus Type must be given as FD
- Support of:
  - Multi-PG format with 29 Bit CAN ID
  - Multi-PG format with 11 Bit CAN ID
  - FD Transport Protocol format

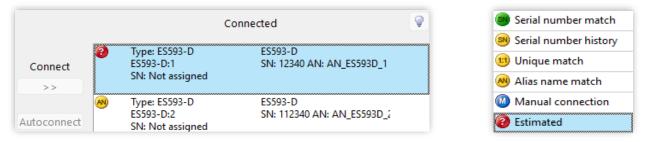
Hint: As the DBC description files always contain 29 Bit CAN IDs for the J1939 protocol, the Prio and Destination from the DBC description file are treated as wildcards on receiving an 11 Bit CAN ID.



#### Functionality

## Enhance the system mapping dialog

The mapping dialog will now only open automatically if there is at least one estimated connection and the HWC setup has changed since the last time.



It's now possible to open the mapping dialog manually from the HWC and EE.

Hardware: >Workspa	Hardware Dataset Components E-Tar	get LabCar XML
Hardware Device	ECU Calibration Access	Ctrl+L
V 🕖 - 🧟 🔍	Initialize Hardware	F3
	initialize Unconnected Devices	Ctrl+Alt+F
Hardware devices	🧔 Hardware Mapping	Ctrl+M
	Hardware Status	Alt+F3



Functionality

## **COM-API – Create Empty Dataset**

INCA requires a data set for calibration access. The data set contains a copy of the ECU memory segment where calibration parameters are located. If there is no HEX file to create a data set, it's necessary to have an 'empty' data set to do an upload from the ECU memory.

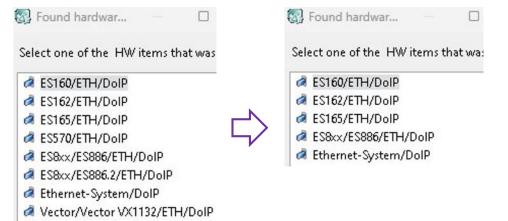
There is now a new COM API function **Asap2Project.CreateEmptyDataSet()** which creates an empty data set for the ASAP2 project.



#### Functionality

## **Remove DoIP device from ETH node**

#### Removed the DoIP device from ES886.2, ES570, VX1132, VX1135.



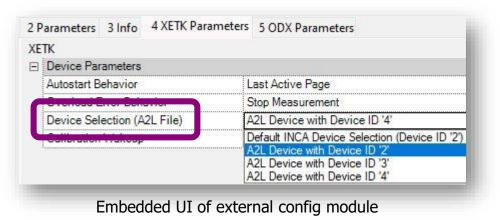
Vector/Vector VX1135/ETH/DolP



Functionality

## **COM-API – Change device selection (A2L file) for XETK**

There can be multiple devices defined in the A2L file. INCA allows to select one of them before hardware initialization. This setting is now accessible via COM API.



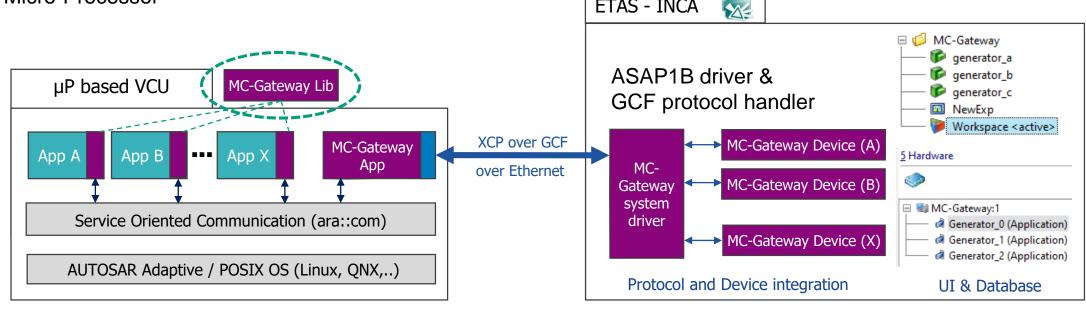
Link to example script and export file

Functionality

## MC-Gateway – Access to Micro Processor based Control Units

Measurement of internal variables of user-applications, running in an AUTOSAR adaptive environment on a Micro-Processor

An **App** is like one µC based ECU. The **look and** feel of the MC Gateway is like normal ETKs



**ETAS - INCA** 

Public | ETAS-DAP/XPC-Fe2 | 27.11.2024

© 2024 ETAS GmbH. All rights reserved, also regarding any disposal, exploitation, reproduction, editing, distribution, as well as in the event of applications for industri



#### Functionality

## ETK – Multiple DAQs per raster

One DAQ list per raster, leads to max 255 ODTs \* 252 entries = 64,260 signals / raster. INCA supports now more than one DAQ list per raster, i.e. more than 64,260 signals / raster.

How many DAQ lists per raster are supported depends on the ETK type.

- FETKs support 2 DAQ lists per raster
- XETK-S10, S12, S14 support 2 DAQ lists per raster

Functionality



AUTOSAR – Allow switching between SecuredIPdu name and ISignalIPdu name for Signals in Ethernet-Monitoring

- Extends the existing ability to customize Autosar signal names with Pdu name switching for Ethernet-Monitoring
- In case of SecOC, the extension of the signal name by the Pdu name can be switched between the name of the SecuredIPdu and the name of the ISignalIPdu.

Limited Emu RAM Calibration Session Log Path		🤹 odx	ASAM-2MC editor	MCE MCE	
E-Target General Autostart 🖾 Experimen	nt 🧼 Hardware	HexFiles	Autocommit I	mport / Export	
Option	Value				
Measure	<-General, Mea	<-General, Measure Window, Oscilloscopes, Measurement Document			
Calibration	<-General, Cali	<-General, Calibration , Table Editor, Calibration Window ->			
Support for Big Data Recording	<-General->	<-General->			
Name Alignment	left	left			
Index Alignment	left	left			
Index separated by Underscore	Yes	Yes			
Signal name for Monitoring	Signal name: IS	Signal name: ISignal, Secured PDU name: ISignal-I-Pdu			
Adjust font in the variable views if the view size is changed	Yes	Yes			
View of search dialog	By Structure	By Structure			
Automatic start of data visualization	No	No			
Confirm page switch dialog	No	No			
Display variables of all subfunctions	Yes	Yes			
Show Functions in Variable Selection List	Yes	Yes			
For ARXML files, the Signal name switching applies to LIN	FlexRay- and CAN-Mon	itoring.			
The Secured PDU name switching applies to SecOC PDUs in	Ethernet-Monitoring.	OK	Cancel	Default	

etas

Functionality





## PDU and SOME/IP Monitoring on TCP/IP

Beside the already supported monitoring of UDP communication also TCP communication is supported.

<TP-CONFIGURATION> <TCP-TP> <TCP-TP-PORT> <PORT-NUMBER>1234</PORT-NUMBER> </TCP-TP-PORT> </TCP-TP> </TP-CONFIGURATION>

- For the user, the general handling of signals from TCP is the same as that of signals from UDP.
- To synchronize to the streaming oriented TCP each received TCP frame is treated as if containing the start of a PDU at the start of the payload.

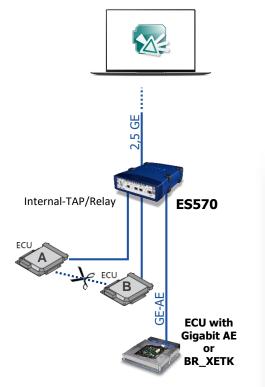


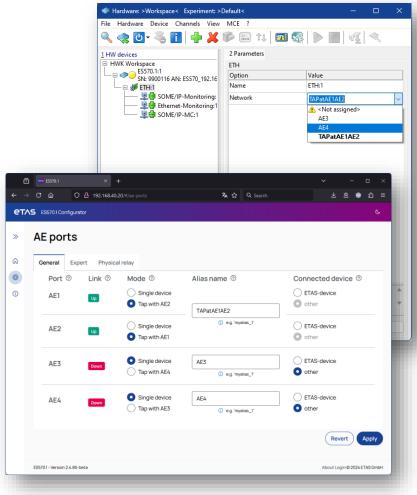
# HW Support INCA V7.5-SP3 – What's New

HW Support

## ES570 Support

- 4 channels Automotive Ethernet 1000Base-T1
- Configurable up to 2 TAP (with failsafe relay) on AE ports
- Time synchronization with IEEE1588
- In vehicle (TAP): IEEE802.1AS relay
- Device configuration in WebUI
- Host connection 2500Base-T





**etas** 

Functionality

## **ES134 – Integration in INCA – LIN to Ethernet**

- Extends an ETAS hardware set up with 2 x LIN Channels
- Supports baud rates up to 20 kbit/sec
- FE coded Lemo connector for connection to ES8xx, ES5xx and ES600.2 devices
- Power and communication over the Ethernet Host cable
- Supports ETAS time synchronization mechanism
- Supports the ETAS wake up sleep mechanism
- Firmware update possible using Hardware Service Pack (HSP)





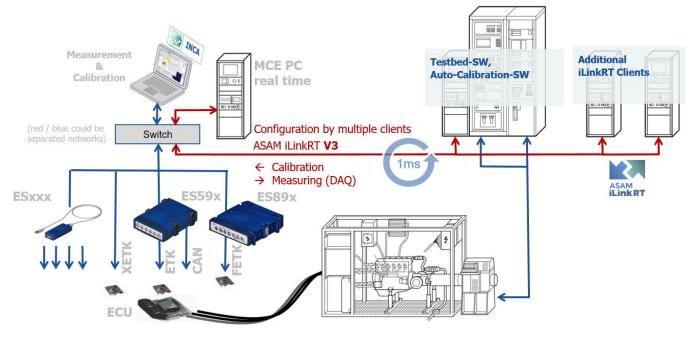
# Add-ons INCA V7.5-SP3 – What's New

Add-ons

## MCE – Direct ECU access with MCE PC

## MCE PC based on Linux for high speed data transfer with ASAM iLinkRT protocol

- High speed data transfer for
  - XCPonETH
  - XETK
  - FETK
- All other devices for measurement, monitoring ...
  - can be accessed in parallel with standard speed



**etas** 

Add-ons

## ODX – SAEJ1979-DA 2024-04 – Updated OBDonCAN and OBDonUDS ODX projects

OBDonCAN:

- New PIDs \$DB, \$DC changed PIDs \$1C, \$AD removed PID \$CA
- New InfoTypes \$97, \$AF-\$BE changed InfoType \$A3

OBDonUDS:

- New PIDs \$F4DB, \$F4DC changed PIDs \$F41C, \$F4AD removed PID \$F4CA
- New InfoTypes \$F897, \$F8AF-\$F8BE changed InfoType \$F8A3

All PID and InfoType response parameters are available as measurement signals in the Variable Selection Dialog for measurement and recording with INCA.

The OBD Window displays all new data when using it with the new ODX projects.

The new ODX projects get installed with the INCA-ODX Addon into ETASData\ODX7.5\Projects:

- OBDonCAN\_ETAS\_SAEJ1979\_2024-04.pdx
- OBDonUDS\_ETAS\_SAEJ1979-2\_2024-04.pdx

To use the new functionality the new ODX projects have to be imported into INCA and assigned to a Workspace with an OBDonCAN or OBDonUDS device.



Add-ons

- **MATLAB Support of MATLAB 2024B**
- INCA-SIP & INCA-MIP



**INCA Product Family** 

## **Vulnerability check**

INCA is scanned for modules that INCA requires to operate. This SBOM (Software Bill Of Material) allows to check the vulnerability of the modules (material) against public vulnerability databases.

Critical modules are exchanged if improved or alternative modules are available.



**INCA Product Family** 

## **INCA V7.5 license**

In order to protect our software and software updates, the products shipped in the INCA V7.5-SPx Service Pack require new licenses.

INCA base software, MDA and all Add-Ons will check for an updated version of their product license.

These license versions are required: INCA + Add-Ons: 7.5 MDA + Add-Ons: 8.7

Customers with a valid maintenance contract are eligible to receive software updates and will get new licenses.

Please consult the ETAS License Manager documentation for instructions how to upgrade your licenses.



# General Notes INCA V7.5-SP3 – What's New



**General Notes** 

## **Compliance to General Data Protection Regulation**

Please note that personal data is processed when using INCA. As the controller, the purchaser undertakes to ensure the legal conformity of these processing activities in accordance with Art. 4 No. 7 of the General Data Protection Regulation (GDPR).

As the manufacturer, ETAS GmbH is not liable for any mishandling of this data.

#### **Data categories**

Please note that INCA particularly records the following personal data (categories), and/or data (categories) that can be traced back to a specific individual, for the purposes of assisting with troubleshooting

- Communication data: IP address, date and time
- User data: The user's Windows UserID

Further information to this topic is available in the INCA installation handbook and the INCA online help.

## етля

#### **General Notes**

#### Seminars offered at ETAS Locations Worldwide or at Customer Site

Deep skills and sound knowledge are essential prerequisites for handling software tools of ever-rising complexity. Our trainers are highly experienced engineers in the field of engineering and support, who relish sharing knowledge on ETAS products and development processes. Target groups for the trainings are beginners, advanced users and those who wish to expand their existing knowledge. All trainings are offered at the ETAS Academy or on site at the customer's. INCA Application is offered as presence or online training.

#### INCA – Calibration (3 days)

- Practical operation of the software and the knowledge of the INCA fundamentals
- Get to know the advantages and disadvantages of various calibration concepts

#### INCA - Advanced Calibration Techniques (2 days)

- Advanced functionalities in INCA, Tips & Tricks. INCA experience is required
- EHANDBOOK Navigator, INCA Flow

#### **INCA - FLOW Coaching**

- Using your own calibration tasks to see the benefits of INCA-Flow in your daily work

Some ETAS local offices have their own training programs which are specialized for the local needs. Please contact our local office of your area for the details: <u>https://www.etas.com/en/trainings.php</u>



#### **General Notes**

#### **Usage of virtual PC Machines**

The usage of INCA on a virtual machine (VM) is restricted and not recommended:

- The VM needs sufficient working memory (RAM), otherwise the performance of INCA goes down
- Access to sufficient graphic card memory (Direct X) is necessary, otherwise the oscilloscope representation of measurement signal is not possible
- Access to hardware interfaces Ethernet, USB, PCMCIA, ... is necessary, otherwise INCA cannot use the connected hardware
- Measure samples may be lost and the accuracy of time stamps is not guaranteed as the higher task priority for hardware access (Target Server) is not given
- ETAS does no special tests concerning VM machines
- ETAS recommends to use real PC hardware.

## **General Notes**

#### **Minimum System Requirements**

- 2 GHz Processor, 2 GB RAM, and DVD-ROM drive \*)
- Graphics: at least 1024x768, 256MB RAM, 16bit color and DirectX 9

#### **Recommended System Requirements**

- 3 GHz Quad-Core Processor, 16 GB RAM, and DVD-ROM drive \*)
- Graphics: at least 1280x1024, 1GB RAM, 32bit color and DirectX 9
- Windows 10 64Bit
- Investigation on performance showed
  - More Memory improves execution time of repetitive operations
  - SSD Hard disks improve the file access times

#### **Supported OS**

- Windows 10 64Bit Pro / Enterprise
- Windows 11 64Bit Pro / Enterprise
- Windows Server 2016 64Bit / 2019 64Bit / 2022 64Bit
- See also https://learn.microsoft.com/en-US/lifecycle/



#### **General Notes**

Additionally Installed Components	INCA V7.4	INCA V7.5
.Net-Runtime-Environment	V4.8 <sup>1)</sup>	V4.8 <sup>1)</sup>
VCxRedist (Vcredist_x86 / Vcredist_x64)	VC9+VC10+VC14	VC14.38.33130.0 (or higher)
JAVA SDK Version j2sdk1.4.2_11	X <sup>2)</sup>	X <sup>2)</sup>
Perl V5.30.0	Х	Х
ETAS Certificate	Х	Х
Direct X	V9 (or higher)	V9 (or higher)
ETASShared	14	15
Windows 8.1 64Bit	X3) 5)	-
Windows 10 64Bit	X <sup>3)</sup>	X3)
Windows 11 64Bit	Х	Х
Windows Server 2016 64Bit / 2019 64Bit	X	Х
Windows Server 2022 64Bit	X6)	Х
<ol> <li>This component is installed only when no or an older version is installed. If a newer version is alread</li> <li>This component is installed only with ODX LINK</li> </ol>	y installed, it will not be touched. This is checked by a Microsoft in	stallation routine.
<sup>3)</sup> For hardware driver support see release notes		
5) NET V/A 9 pooded (available from Microsoft Support NET V/A 9)		

<sup>5)</sup> .NET V4.8 needed (available from Microsoft Support <u>.NET V4.8</u>)

<sup>6)</sup> beginning with INCA V7.4 SP3



# Thank you!